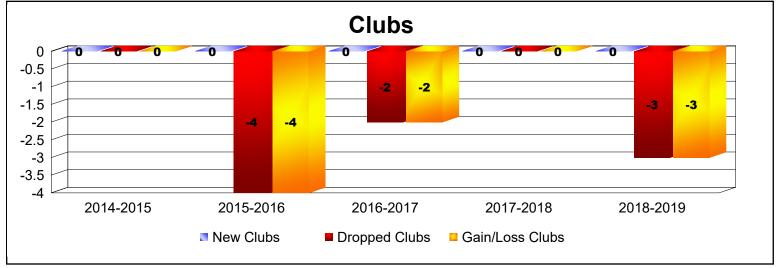
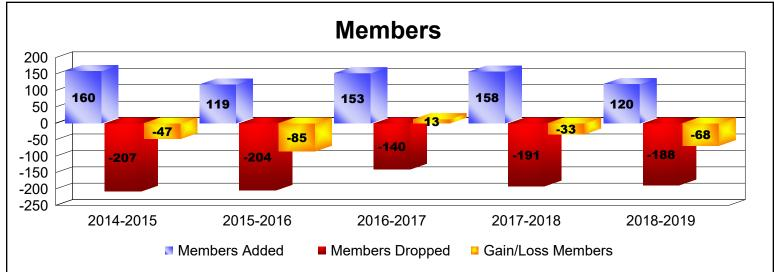
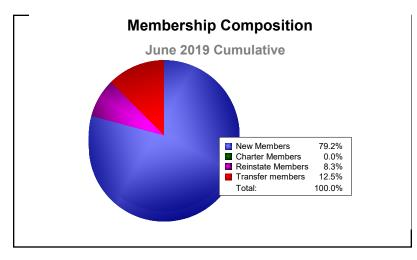
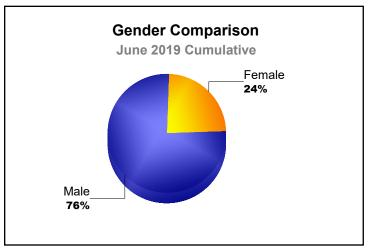
District 103 W As of June 2019 Cumulative

Year	New Clubs	Dropped Clubs	Gain/ Loss Clubs	New Members	Charter Members	Reinstate Members	Transfer Members	Total Member Added	Total Members Dropped	Gain/ Loss Members
2014-2015	0	0	0	124	0	3	33	160	-207	-47
2015-2016	0	-4	-4	104	0	4	11	119	-204	-85
2016-2017	0	-2	-2	128	1	6	18	153	-140	13
2017-2018	0	0	0	126	2	7	23	158	-191	-33
2018-2019	0	-3	-3	95	0	10	15	120	-188	-68
Average	0	-2	-2	115	1	6	20	142	-186	-44









MBR0065 Page 1 of 1 10/23/2019 1:29:17PM